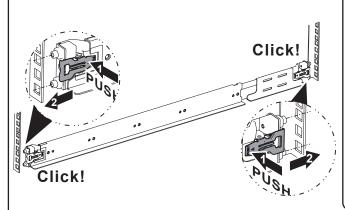
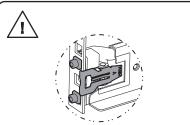
GIGABYTE

安裝 Installation

1) 將滑軌安裝上機櫃.
Attach the rails to the rack.



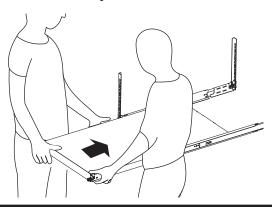


機櫃為方孔柱請注意要將滑軌 滑軌完整裝入機柱空孔內 Caution for Square Hole Post Square stud must be fully attached inside the square hole on the rack rail. 2) 安裝機箱.

Install the chassis.

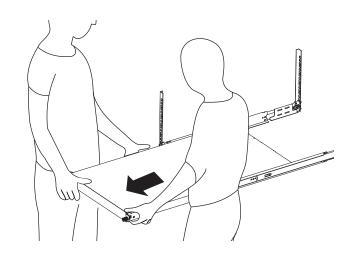
- **(A)** 請確保至少**2**人操作安裝機箱.
 - Must be done with at least 2 people.
- (B) 正確地將機箱安裝入滑軌L葉片上.

Properly place the chassis directly on the bracket and install



移除 Removal

1) 將機箱由機櫃中移除. Remove the chassis from the rack.



3) 按壓PUSH釋放件將滑軌由機櫃上移除.

