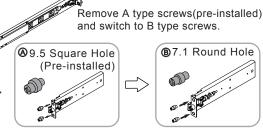
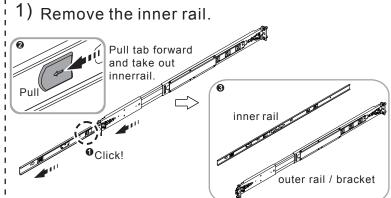
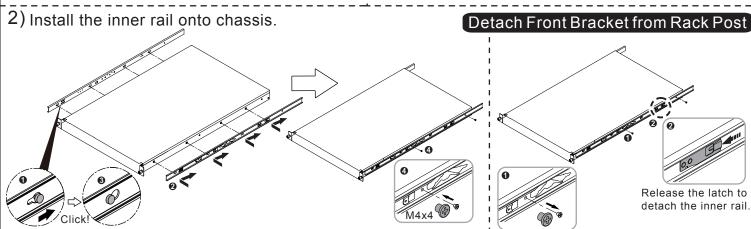
King Slide — 3A02-600

Note: Please check rack post type. The rail pre-installed type is for square hole post. If rack post is round hole post, please switch to the suitable screws.

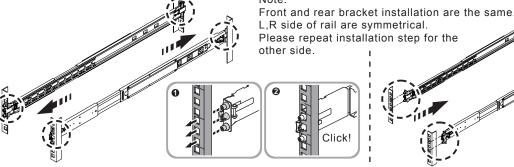


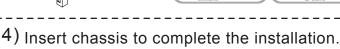




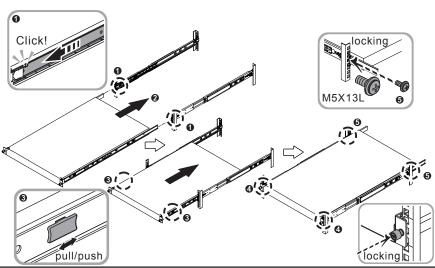
3) Fix the outer rail/bracket assembly to the frame.







- Ensure ball bearing retainer is located at the front of the rail.
- 2.Insert the chassis into outer rails.
- ❸.When hit a stop , please pull / push the release tab on the inner rails.
- ④.⑤.Tighten chassis with shipping screws.



Detach Front Bracket from Rack Post

- Loosen shipping screw to pull out chassis.
- 2. Press the disconnect tab forward to remove chassis.

